

The market driven solution for operable sidelites – Truth Hardware's Sentry® Multi-Point Sidelite Hardware is the perfect complement to Truth's family of Sentry Patio Door products.

FLEXIBLE

The Sentry Sidelite Multi-Point Locking System can be customized into 3 point tongue or hook versions. Featuring modular design, this system easily accommodates different door sizes.

RELIABLE

Positive detent prevents handle sag over time, while corrosion resistant 300 series SST faceplate ensures the good looks and performance of the product for years to come.

SMOOTH ERGONOMIC OPERATION

Truth's operable sidelite hardware combines a convenient center latch with an ergonomic easy to operate handle. Operating the handle down by 90 degrees retracts all lock points while providing an easy to grip handle for opening and closing the panel. Releasing the handle allows for the center latch to reset providing automatic latching upon closure of the panel, this feature retains the panel against the weather strip to allow for easy engagement of the remote lock points.

VISUALLY INTUITIVE

The Sentry Sidelite System provides a visually intuitive indicator of the locked and unlocked status of the sidelite panel as shown below. When the handle is released after opening it will automatically return to the latched position. To engage the remote lock points, simply rotate the handle to the locked position.



Engaged Locking Points





INSTALLATION FRIENDLY

is available with 16 and 20 mm

300 series stainless steel.

MATERIAL

WARRANTY

The center latch can be reversed with

the hardware already installed in the

sidelite. Truth's Sentry Sidelite System

faceplates to fit standard eurogrooves.

Protected under the terms of the Truth

Distributors. Refer to Truth's Terms

and Conditions for further details.

Because of the variety of operable

Truth Hardware suggests that you

sidelite panel designs on the market,

contact Truth's Application Specialist

ORDERING INFORMATION

Warranty for Window and Door

Manufacturers and Authorized

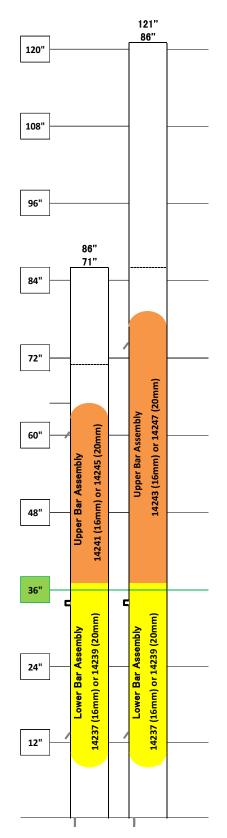
Unlatched and Unlocked Latched and Unlocked Department to help you identify the components that will best meet your requirements. To assist us in helping you identify the product that you need, please be prepared to provide Truth with the type and style of profile that you are mounting your hardware to.

TRUTH TIPS

- 1. For easy correction of out of square or racked door installations, the use of Truth Jamb Jack frame adjusters are recommended. Frame adjustment can improve weatherseal tightness and door operation over the life of the door.
- 2. For vinyl applications, mounting screws should pass through two PVC walls or one PVC wall and one insert wall. For this reason, it may be necessary to use a longer screw than is recommended.
- 3. Solid shims are recommended behind jamb at all strike plate locations.
- 4. See Tech Notes for information dealing with care of plated decorative finishes.

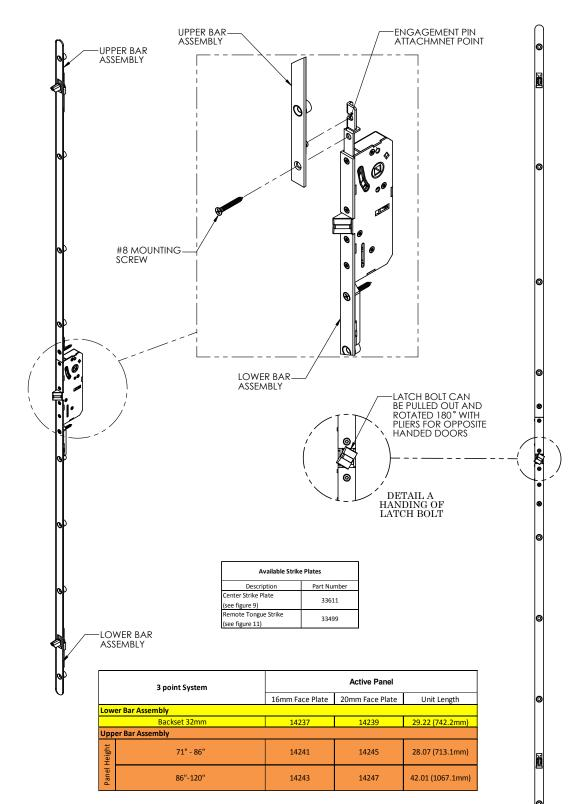
20.1

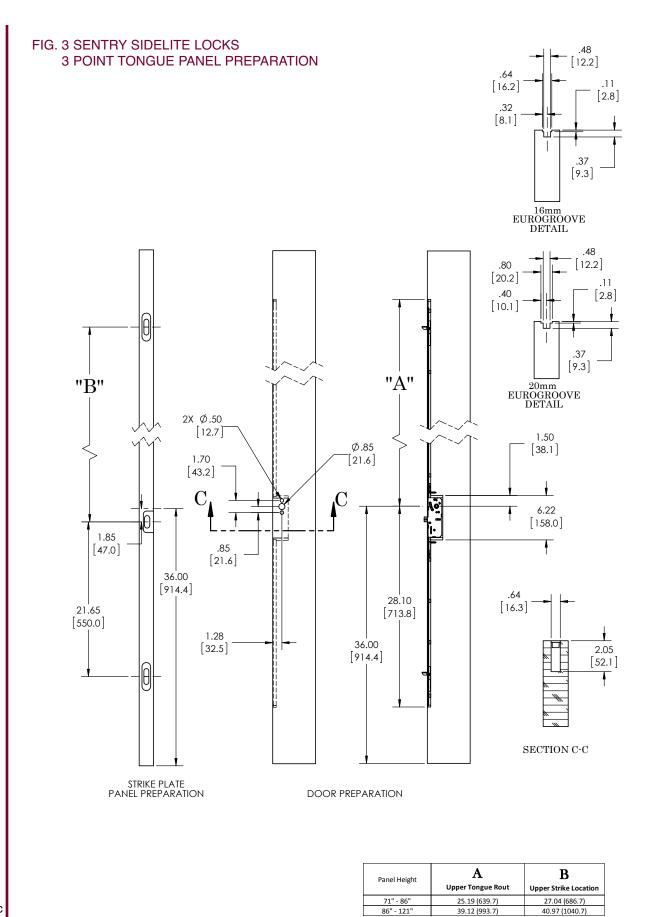
FIG. 1 SENTRY SIDELITE LOCKS 3 POINT TONGUE CONFIGURATION MATRIX



TONGUE VERSION

FIG. 2 SENTRY SIDELITE LOCKS 3 POINT TONGUE ASSEMBLIES FOR PANESL 71 INCHES TO 121 INCHES





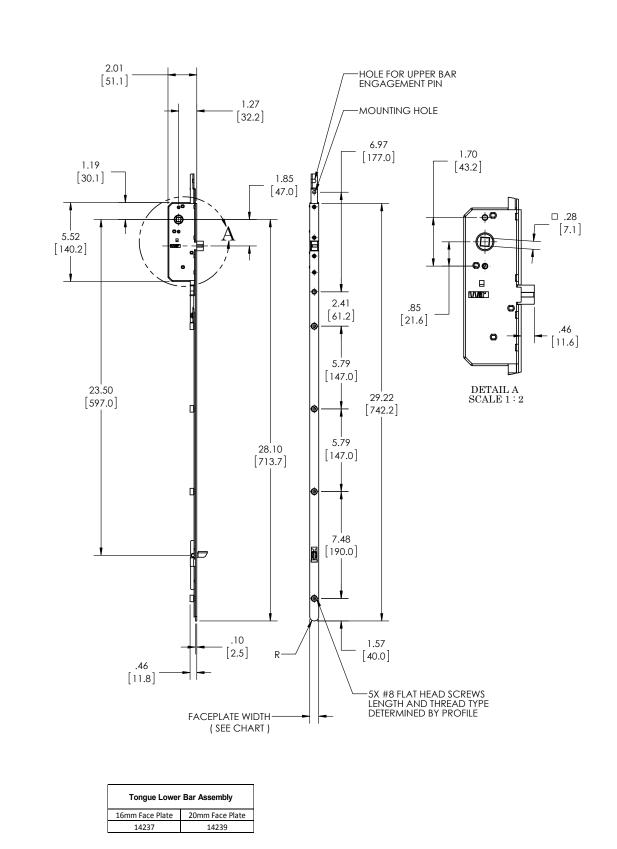
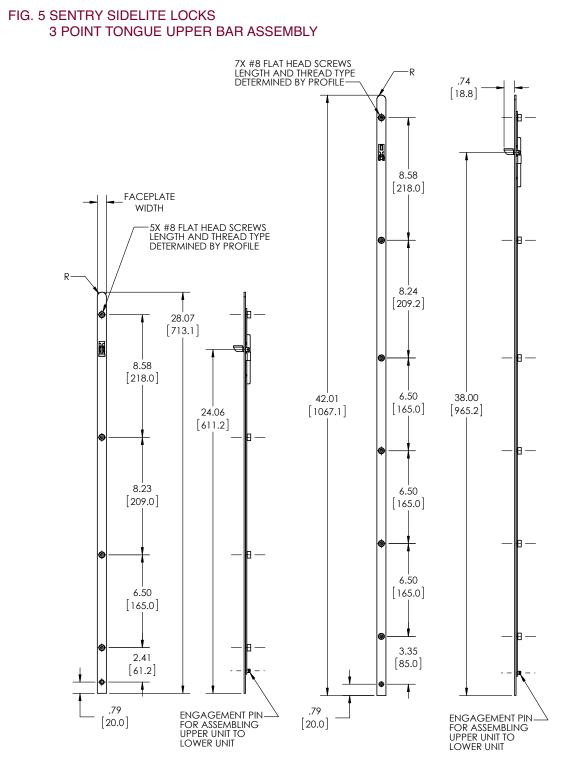


FIG. 4 SENTRY SIDELITES LOCKS 3 POINT TONGUE LOWER BAR ASSEMBLY

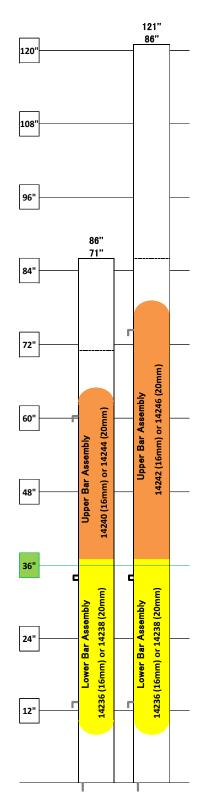


UPPER BAR ASSEMBLY 71" - 86" Panel Height

UPPER BAR ASSEMBLY 86" - 121" Panel Height

Tongue Upper Bar Assembly			
Panel Height	16mm Face Plate	20mm Face Plate	
71" - 86"	14241	14245	
86" - 121"	14243	14247	

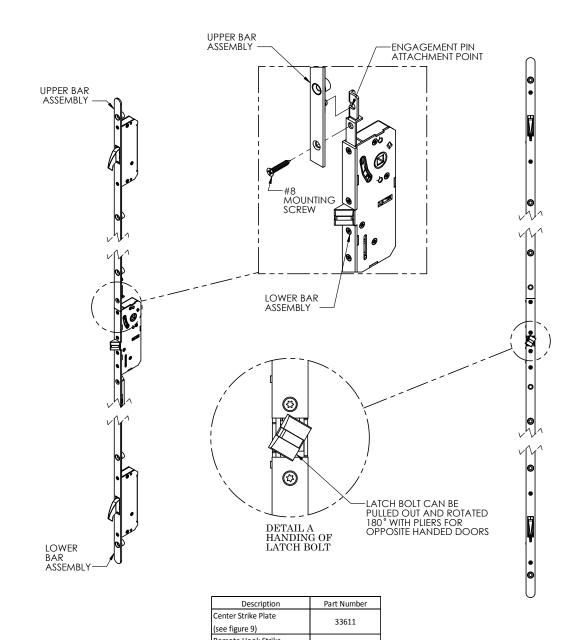
FIG. 6 SENTRY SIDELITE LOCKS 3 POINT HOOK CONFIGURATION MATRIX



HOOK VERSION

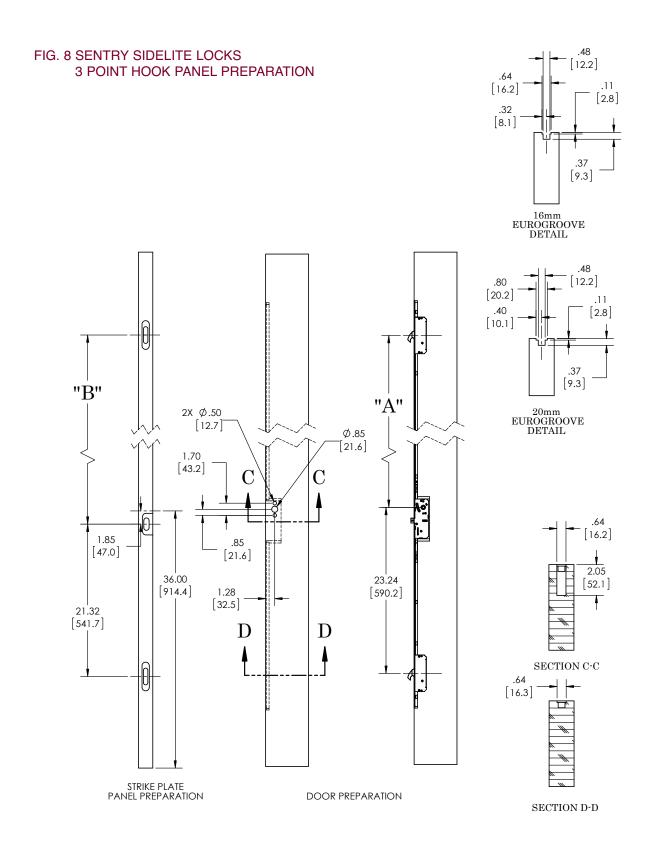
FIG. 7 SENTRY SIDELITE LOCKS

3 POINT HOOK ASSEMBLIES FOR PANELS 71 INCHES TO 121 INCHES



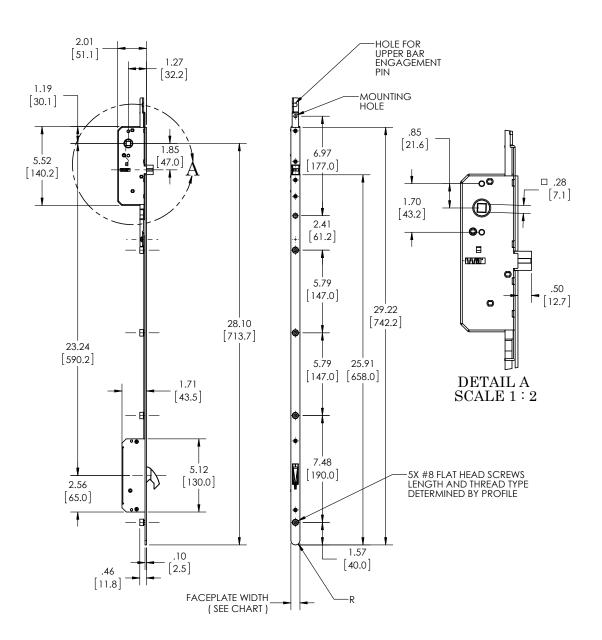
	(see figure 13)		
3 point System	Active Panel		
	16mm Face Plate	20mm Face Plate	Unit
Bar Assembly			
De alveet 22mans	14226	4.4220	20.22

		16mm Face Plate	20mm Face Plate	Unit Length
Low	er Bar Assembly			
	Backset 32mm	14236	14238	29.22 (742.2mm)
Upper Bar Assembly				
Height	71"-86"	14240	14244	28.07 (713.1mm)
Panel H	86"-120"	14242	14246	42.01 (1067.1mm)

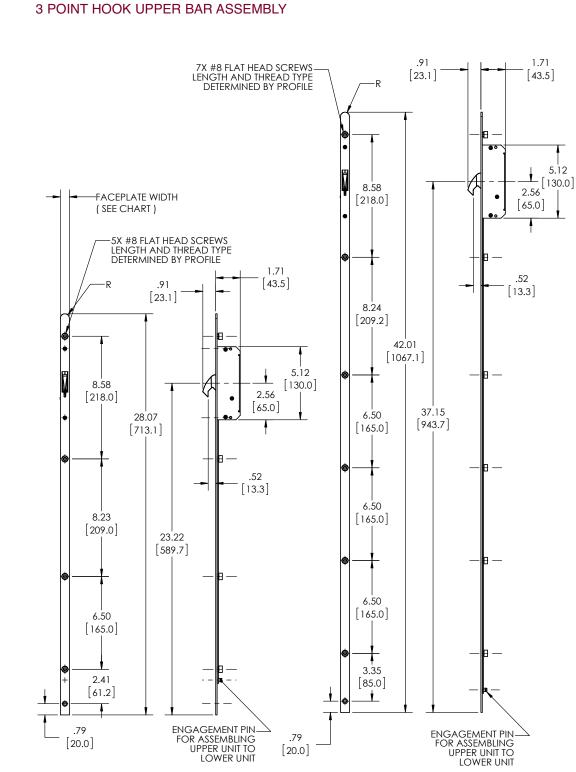


Panel Height	A Upper Hook Rout Location	B Upper Strike Location
71" - 86"	24.34 (618.2)	26.25 (666.7)
86" - 121"	38.28 (972.2)	40.19 (1020.7)

FIG. 9 SENTRY SIDELITE LOCKS 3 POINT HOOK LOWER BAR ASSEMBLY



Hook Lower Bar Assembly			
16mm Face Plate	20mm Face Plate		
14236	14238		



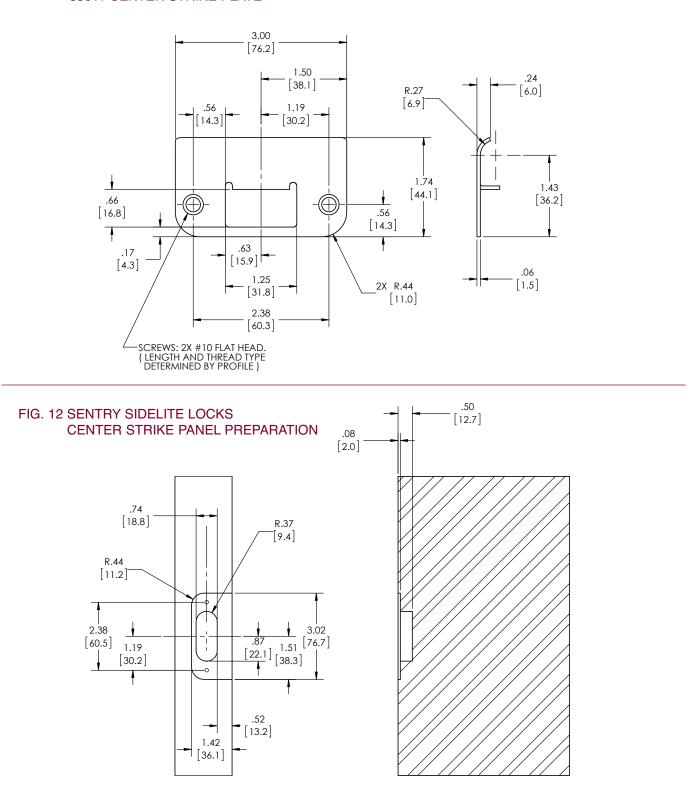
UPPER BAR ASSEMBLY 86" - 121" Panel Height

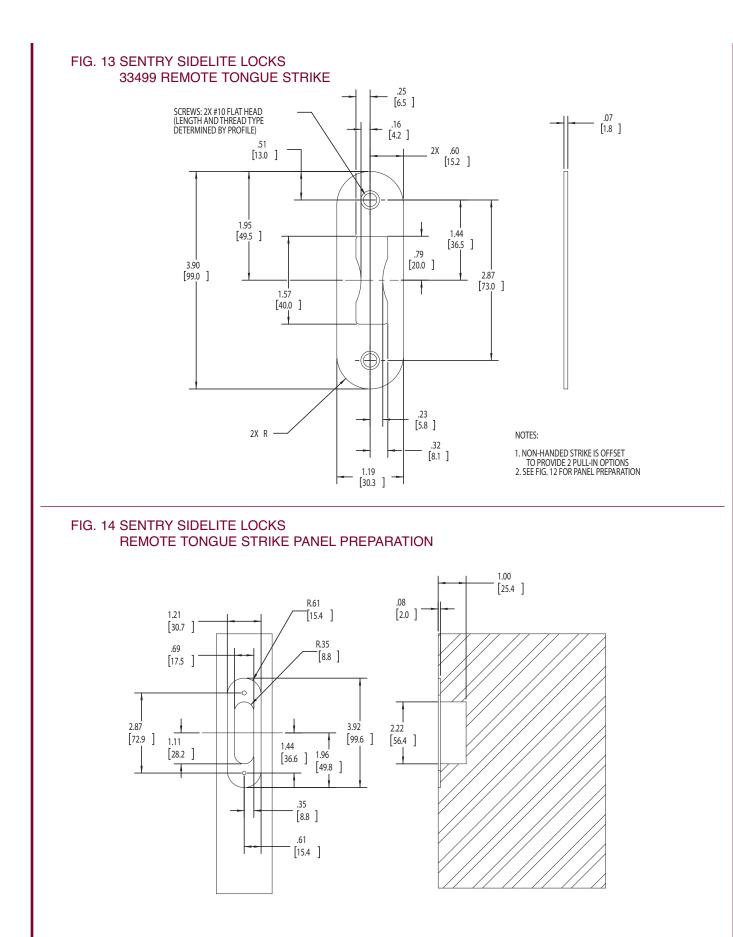
UPPER BAR ASSEMBLY 71" - 86" Panel Height

FIG. 10 SENTRY SIDELITE LOCKS

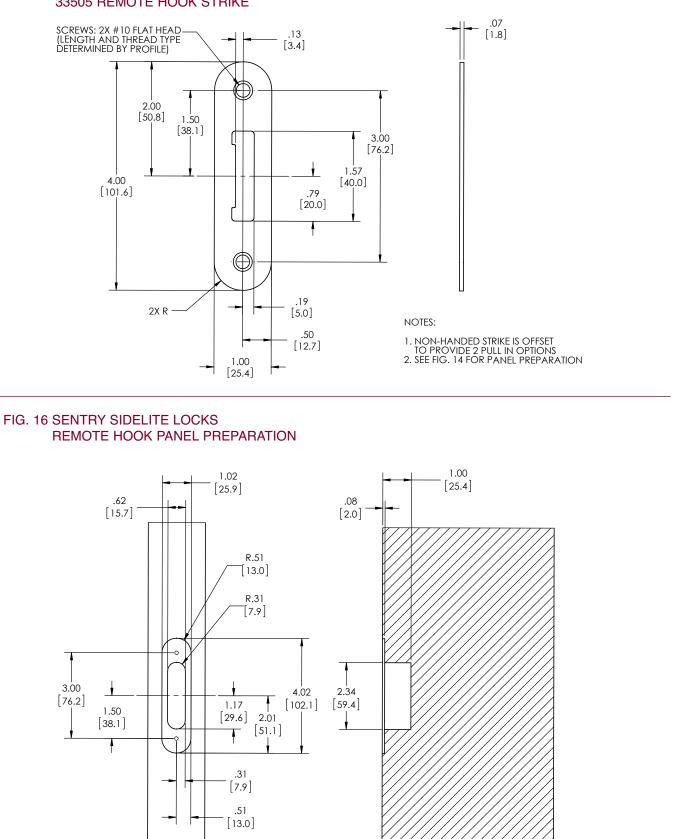
Hook Upper Bar Assembly			
Panel Height	16mm Face Plate	20mm Face Plate	
71" - 86"	14240	14244	
86" - 121"	14242	14246	

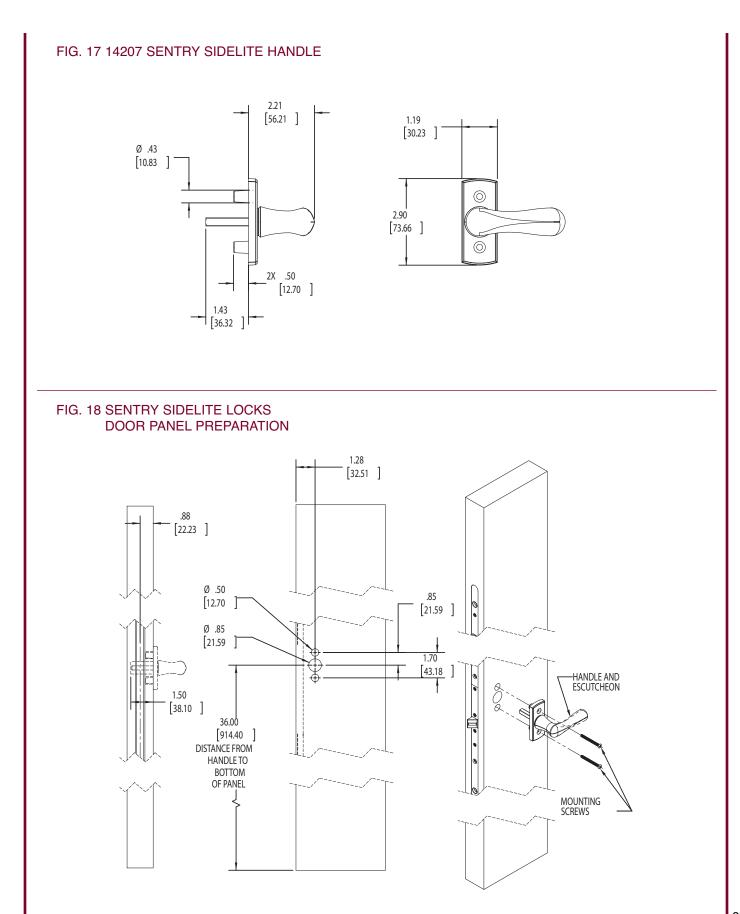
FIG. 11 SENTRY SIDELITE LOCKS 33611 CENTER STRIKE PLATE













20.10